

PULSE | SPIRII ENERGY | EXPOSURE EXCITE | CHARACTER ELEMENTS | DARING COOL | EMOTION





















### AGELESS | INFINITE EVERLASTING PERPETUAL | STEADY FOREVER | CONSTANT UNWAVERING

















### FRESH | MODERN PRESENT | COOL VOGUE | TOPICAL CHIC | TRENDY FASHIONABLE



















### LEGACY | CULTURE TRADITION | ORIGINS ROOTS | NOSTALGIA ANCESTRY BELONGING

































### FOUNDRY









### OXYDE



# URBAN STEEL

### LEATHERWOOD

### NATURAL CONCRETE



### METRO





### BASALT



### COTTON



### PURE WHITE



### WINDSOR GREY

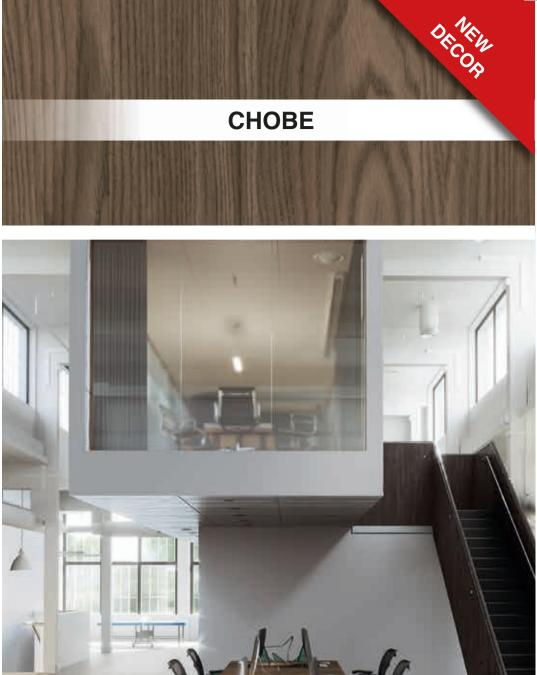


### **VERMONT SLATE**



### **EBONY**











# **SYMPHONY**
























### LARICINA



### **CHERRY ROYALE**







# WASH A



### BALSA



# CANADIAN MAPLE





### MOZAMBIQUE WENGE



### UNICOLOURS



## FINISHES

The novolam collection is available in four different finishes, each providing a unique "look and feel", ensuring its functionality in all environments









### THE **novolam** COLLECTION

	Stuc	co Silhouette	Textured	Alpine
FOUNDRY	NEW J			
GRIGIO \$	NEW			
BIANCO	•			
NERO	J			
OXYDE	J			
URBAN STEEL	<b>J</b>			
LEATHERWOOD	•	,		
NATURAL CONCRETE		J		
METRO				
SHADOW BLUE	NEW		<b>J</b>	
BASALT			4	
COTTON		<b>4</b>	4	
PURE WHITE		<b>√</b>	<b>4</b>	
WINDSOR GREY			<b>!</b>	
VERMONT SLATE				
EBONY	didn't.			
CHOBE	NEW			
PACIFIC	NEW			
SYMPHONY				
TERRA NOVA				
NORDIC ICE				
GLACIER				
CASCADE				
SAHARA				
AGED STONE BURNT OAK				
SMOKED CEDAR				
LUNAR ASH				
LARICINA				
CHERRY ROYALE				
ROYAL MOHAGANY				
NATURAL OAK				
WASHED SHALE				
MEMPHIS CHERRY			777	111
BALSA				
CANADIAN MAPLE				
FRENCH WALNUT				J
MOZAMBIQUE WENGE				J

PB THICKNESS: 12mm, 16mm, 18mm, 22mm, 32mm MDF THICKNESS: 12mm, 16mm, 18mm, 22mm



### CONTACT US

Sonae Arauco Head Office Sonae Arauco (Pty) Ltd Unit 18, 1st Floor, Woodlands Office Park, 20 Woodlands Drive, Woodmead, Johannesburg, South Africa

Tel: (+27) 11 236 1400, Fax: (+27) 11 236 1440

Email: info.SouthAfrica@sonaearauco.com

Website: www.sonaearauco.co.za

Facebook: www.facebook.com/novolamSA/

# digital tools

The Novolam Simulator and Novolam App are tools to assist in selecting your favourite decors, both platforms can be viewed at www.sonaearauco.co.za











